



BRONER GLOVE AND SAFETY www.bronersafety.com 800.521.1318

Flammable Safety Quik chek

Help protect your facility and worker safety, and the environment. With Justrite's help make sure you have the right equipment to comply with applicable codes and regulations



- 1) Where are flammable liquids received, stored, and used?
 - · Are chemicals, solvents or fuels being used in different areas?
- 2) Call Broner to help with solutions or click here for a Stud E Survey request.

Find These

Check for These



The Solution

Flammable Safety **Cabinets**

(May be in a variety of sizes & colors)

Doors don't latch closed?

Holes drilled into cabinet or screws attached?

Padlock hasp has been added to the cabinet?

Cans and liquids stacked on or around the cabinet?

Fire Code Violation

Cabinet Certification Voided

Cabinet Certification Voided

Safety Code Violation

Will need new safety cabinet

Will need new safety cabinet

Will need new safety cabinet

May need additional safety cabinets



Padlock hasps or brackets screwed to cabinet



-Violation: Flammable items stored outside a cabinet



Violation: -Missing or broken handles or doors





A) Request a copy of Justrite's free "RedBook" with answers to many of the issues identified on this chart, or...

B) Contact Justrite Customer Service to schedule a free facility "STUD-E" survey with a Justrite Safety Specialist: (800)798-9250. Justrite's regional specialists are knowledgeable and experienced in working with distributor salespeople to visit end-user customers and identify these and other conditions, and find the right solutions for a safe work environment.





Find These

Check for These

The Problem



The Solution

Metal & **Plastic Drums**

Typically 55, 30 or 5 gallon (200, 110, or 19 liter)



Drum sitting directly on the ground floor

Drums sitting on wooden transport pallets

Drums sitting open without a lid



May need compliant spill pallets May need compliant spill pallets May need approved drum lids



Open containers of flammable liquids


No ground spill protection



Violation: Not compliant spill pallet



Not compliant safety funnel or drum lid



Fuel and Solvent Cans



Open containers are not approved and allow VOC's into the air



Not approved "Safety Cans"

OSHA and Fire Code Violation

OSHA and Fire Code Violation

Replace with approved "Safety Cans"

Approved safety cans, plunger cans or benchtop solvent cans









Cleaning Rags & Applicators

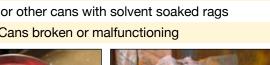


Solvent or oil soaked rags and applicators laying out

Plastic gas cans and any cans not labeled "Safety Can"

Open trash or other cans with solvent soaked rags

Oily Waste Cans broken or malfunctioning





Violation:

Fluid soaked rags are a fire hazard



Violation:

Fluid soaked wipes in open trash cans

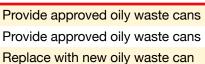


OSHA and Fire Code Violation

OSHA and Fire Code Violation

Violation:

Inoperable oily waste cans









Rapid solutions are easily available to keep your customers in compliance with national and local fire, safety and environmental codes:

A) Request a copy of Justrite's free "RedBook" with answers to many of the issues identified on this chart, or...

B) Contact Justrite Customer Service to schedule a free facility "STUD-E" survey with a Justrite Safety Specialist: (800)798-9250. Justrite's regional specialists are knowledgeable and experienced in working with distributor salespeople to visit end-user customers and identify these and other conditions, and find the right solutions for a safe work environment.